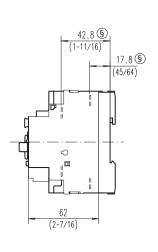
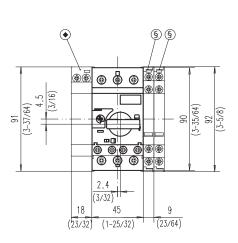


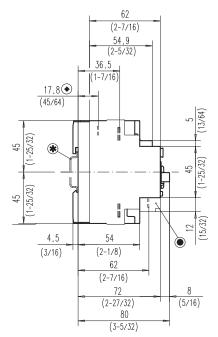


KTV7-25/32 Motor Circuit Controllers

Dimensions are in millimeters (inches). Dimensions not intended for manufacturing purposes.

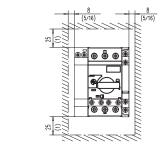


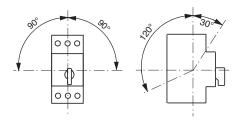




- **★**Mounting on 35 mm DIN Rail
- ◆Undervoltage/shunt trip
- Auxiliary contact (front mounted)
- § Auxiliary contact (side mounted)

Minimum distance to grounded parts or walls





KT7-TE1 Type E adapter on KTV7

