Terminal Marking Systems

Stock and custom marking solutions to meet any requirement Whether you're marking individual terminals or terminal groups, Sprecher + Schuh's V7-W are accompanied by a wide array of marking solutions. From standard preprinted marker cards to custom marking with our EK Vario Sign software and plotter system, Sprecher + Schuh offers a tremendous variety of options for labeling any terminal assembly.

Marking Cards for all terminal types


Blank, preprinted and custom Marking Cards are available for all sizes of V7-W terminals. Preprinted selections include ten numbers in a series printed either vertically or horizontally. Custom Marking Cards are also available.

1	2	3		4	Ę	5	6		7	1	8		9		1	0				
	10	G		œ			ດ		ហ		4		C	ω	1	N				
•		2 3	4 5	6 7	8	9 10 h		μ	• —	1 1	2	3 4	5	6	7	8 9	10)]	۰.	
		2 3	4 5	6 7	8	9 10					2	3 4	5	6	7	8 9			נ	
	Ļ	2 3	4 5	6 7	8	9 10	_			Ľ	2	3 4	5	6	7	8 9	10		3	
		2 3	4 5	6 7	8	9 10	_			1	2	3 4	5	6	7	8 9	10	Ĺ	5	
	1	2 3	4 5	6 7	8	9 10 h				1	2	3 4	5	6	7	8 9	10	1		

Single Digit Marking Tabs

Selected V7-W terminals can be marked with Single Digit Marking Tabs. This convenient marking system is ideal for applications where professional marking is required, but time is critical. Single digit, preprinted alphanumeric characters can be mixed and matched to provide exactly the right label for any terminal.





sprecher+ schuh

Custom Marking Cards

All sizes of Sprecher + Schuh Marking Cards can be custom printed on our terminal plotter system. In addition to alphanumeric characters, 17 electrical symbols are also available. There are three convenient methods for obtaining custom Marking Cards:

- Hand write your order on the Custom Printed Marker Cards Order Form on page N38 and fax it to us.
- Use Sprecher + Schuh's EK Vario Sign software to create your own terminal marking files and email them to us for plotting.
- Purchase our complete Terminal Marking System and plot Marking Cards any time you like!

Hand written orders

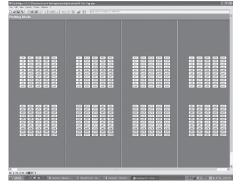
If you just have a few different cards to plot, or a lot of cards that are similar to one another, using the hand written form is very convenient. Turn to page N38 and follow the instructions for completing and sending the form to us.

EK Vario Sign software

Sprecher + Schuh's EK Vario Sign software works in conjunction with our Terminal Marking System to professionally plot all sizes of Marking Cards.



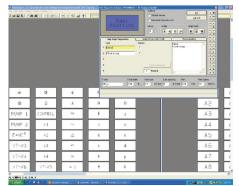




EK Vario Sign software allows you to design tags for two or four Marking Cards at a time. The screen looks exactly like the plotting surface on the Terminal Marking System.

		00 9 🖬 T	Speecher +Schelt, W. S	4808.12	
				Convex dates blocking A A Predix 4 4 Primum consecution no. 5 5 Predivation (bind) 5 6 Predivation 1010 6 Program 1010 6	
A 1	A11	A21	A31	Total 100 100 Depart 1 112	
A2	A12	¥55	A32	Landingzorbes (01/02/L.) (* 413 Counter decreal * 415 L10	
AЗ	A13	A23	EEA	Secondary convective no. 120	
A4	A14	A24	A34	Preservature (from 1 421 Financiature (from 1 422 Financiature (from 1 422 Financiature (from 1 422) Financiature (from 1 422	Reporting CAD IN
A5	A15	A25	A35	Tetal 0 427	
A6	A16	A26	A36	Leading zeroes (01+027) [229 00xm8/m decimal	Concercion
Α7	A17	A27	A37	50% D	21 Carcel 1 Paper
AB	A18	A28	85A	A48	HP_2 = 100 = % 12 = 81mm
A9	A19	A29	65A	A49	
A10	A20	A30	A40	A50	V7-W4 V
MAZRIA	e A an		ti Menard - Diana	and before	205-000-00468-00F

Zoom-in on one card at a time to input individual marking tags... you can also identify a starting tag and ending tag to "autofill" a range of numbers.



Zoom-in further for "fine tuning" of each marking tag. Adjust spacing left, right, up or down and vary type size to fill each tag with the largest possible type.

N32



Marking Tags

For Series V7-W Terminals

Terminal Type		Marking Card Size and Type							
terninar type	5 X 5mm V7-SM5X5	5 X 9mm V7-SM5X9	5 X 12mm V7-SM5X12	6 X 9mm V7-SM6X9	6 X 12mm V7-SM6X12	8 X 12mm V7-SM8X12	6mm V7-MP	5mm V7-MP5	
CA7-FMA2 (tag carrier)									
V7-W3]				
V7-W4									
V7-W6			İ						
V7-W10	1								
V7-W16S									
V7-W35	1								
V7-W70 / WG70	1								
V7-W3TW	1								
V7-WR3	1								
V7-WD3	1								
V7-WD4									
V7-WD6									
V7-WFB10V / WFB10VA									
V7-WG4									
V7-WG6									
V7-WG10S									
V7-WG16									
V7-WG35									
V7-WKD3									
V7-WKD3TP									
V7-WKD6									
V7-W4P									
V7-W4PTP									
V7-CP4 (component plug)									
V7-WDP4	1								
V7-WDG4P	1								
V7-WFB4 / 24 / 250	1			• •		. 0			
V7-H4 / 5 / 6 / 7	1								
V7-WTF3 / LN / LP	1								
V7-WTS3 / LN / LP	1								
V7-WD4C / DF / DR	1								
V7-WTC3 / J / K / T	1								
V7-EA35	1								
V7-ER35	1								

Marker Coordination Table (refer to this table to determine marker size and type)



• Use this size for marking fuse terminal handle.

2 Use this size for marking fuse terminal base.

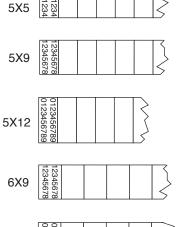



Marking Card Examples

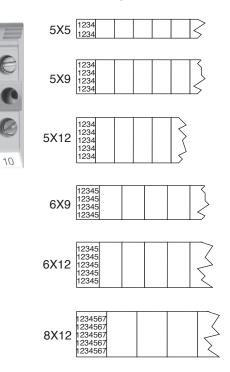
These illustrations show the approximate actual size of all terminal markers in both vertical and horizontal orientations. The maximum number of rows and characters is also shown for each marker size.

Vertically Oriented Markers









Horizontally Oriented Markers

Available Marking Symbols

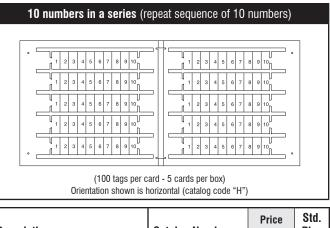
The following symbols can be marked on an individual tag by Sprecher + Schuh's EK Vario Sign system. Draw the symbol desired (in the correct orientation) on the marker card order form.





For Series V7-W Terminals

Marker Cards



Description	Catalog Number	(Per card)	Pkg.			
Marker Cards - Blank or preprinted. Refer to Marker Coordination Table (p. N33) to determine tag size required for terminal.						
Blank Cards						
5 x 5mm	V7-SM5X5					
5 x 9mm	V7-SM5X9					
5 x 12mm	V7-SM5X12	6.41	50			
6 x 9mm	V7-SM6X9	0.41				
6 x 12mm	V7-SM6X12					
8 x 12mm	V7-SM8X12					
Custom Marking Cards Charge per card for custom mark- ing. Price includes Marking Card.	See pages N38 for information on custom marking	17.10	1			

Catalog Number Codes

Tag S	ize Code (repl	ace " ▼ ")	Orientat	ion (replace " * ")
Code	Width (mm)	Height (mm)	Code	Direction
5X5	5	5	Н	Horizontal
5X9	5	9	V	Vertical
5X12	5	12		
6X9	6	9	-	
6X12	6	12		
8X12	8	12	e	e
			C	e



Horizontal Marking Marking

Vertical

See code tables on this

page for codes

10

Ordering Instructions

	• Refer to the Marker Coordination Table on page N33 to
	determine the tag size required for your terminal type
L	

- Specify catalog number
- Replace (▼) With Tag Size Code
- Replace (*) With Orientation Code

Description	Catalog Number	Price (Per card)	Std. Pkg.
Preprinted, 10 numbers in	÷		
(see pages N38 for informat			
"1 - 10"	V7-SM▼*01		
"11 - 20"	V7-SM▼*02		
"21 - 30"	V7-SM▼*02		
"31 - 40"	V7-SM▼*04		
"41 - 50"	V7-SM▼*05		
"51 - 60"	V7-SM▼≭06	6.41	1
"61 - 70"	V7-SM▼≭07		
"71 - 80"	V7-SM▼≭07		
"81 - 90"	V7-SM▼*00		
"91 - 100"	V7-SM▼*10		
91 - 100	V7-SIVI ♥ ¥10		
"101 - 110"	V7-SM▼*11		
"111 - 120"	V7-SM▼*12		
"121 - 130"	V7-SM▼*13		
"131 - 140"	V7-SM▼*14		
"141 - 150"	V7-SM▼*14		
"151 - 160"	V7-SM▼*16	6.41	1
"161 - 170"	V7-SM▼*17		
"171 - 180"	V7-SM▼*18		
"181 - 190"	V7-SM▼*19		
"191 - 200"	V7-SM▼*19		
191 - 200	V7-3WI♥ ₩20		
"201 - 210"	V7-SM▼*21		
"211 - 220"	V7-SM▼*22		
"221 - 230"	V7-SM▼*23		
"231 - 240"	V7-SM▼*24		
"241 - 250"	V7-SM▼*25		
"251 - 260"	V7-SM▼*26	6.41	1
"261 - 270"	V7-SM▼*27		
"271 - 280"	V7-SM▼*28		
"281 - 290"	V7-SM▼*29		
"291 - 300"	V7-SM▼ ≭ 30		
"301 - 310" "211 - 222"	V7-SM▼*31		
"311 - 320"	V7-SM▼*32		
"321 - 330"	V7-SM▼*33		
"331 - 340"	V7-SM▼*34		
"341 - 350" "251 - 222"	V7-SM▼*35	6.41	1
"351 - 360"	V7-SM▼*36		
"361 - 370"	V7-SM▼*37		
"371 - 380"	V7-SM▼*38		
"381 - 390"	V7-SM▼*39		
"391 - 400"	V7-SM▼ ≭ 40		
"401 - 410"	V7-SM▼*41		
401 - 410 "411 - 420"			
411 - 420 "421 - 430"	V7-SM▼*42 V7-SM▼*43		
"431 - 440" "441 - 450"	V7-SM▼*44		
	V7-SM▼*45	6.41	1
"451 - 460"	V7-SM▼*46		
"461 - 470"	V7-SM▼*47		
"471 - 480"	V7-SM▼*48		
"481 - 490"	V7-SM▼*49		
"491 - 500"	V7-SM▼*50		

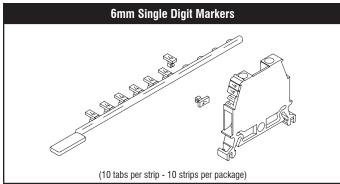
• Sold only in multiples of 5. Order (quantity of) 5 to receive one package of 5 pieces.



Marking Tags

For Series V7-W Terminals

Single Digit Marker Tabs, 6mm



Description	Catalog Number	Price (Per strip)	Std. Pkg.					
Single Digit Marker Tabs - For selected Series V7-W terminals only. Refer to Marker Coordination Table on page N33 to determine the tag size for your terminal type.								
Blank tabs Preprinted, single digit (custom marking not available)	V7-MP-BLANK	1.44	10 @					
"0" "1" "2" "3" "4" "5" "6" "7" "8" "9" "09"	V7-MP-0 V7-MP-1 V7-MP-2 V7-MP-3 V7-MP-4 V7-MP-5 V7-MP-6 V7-MP-7 V7-MP-8 V7-MP-8 V7-MP-9 V7-MP	1.44	10 @					

Description	Catalog Number	Price (Per strip)	Std. Pkg.
Preprinted, single letter			
(custom marking not available)			
"A"	V7-MP-A		
"B"	V7-MP-B		
"C"	V7-MP-C		
"D"	V7-MP-D		
"E"	V7-MP-E		
"F"	V7-MP-F		
"G"	V7-MP-G		
"H"	V7-MP-H		
"I"	V7-MP-I		
"J"	V7-MP-J		
"K"	V7-MP-K		
"L"	V7-MP-L		
"M"	V7-MP-M	1.44	10 0
"N"	V7-MP-N		
"P"	V7-MP-P		
"Q"	V7-MP-Q		
"R"	V7-MP-R		
"S"	V7-MP-S		
"T"	V7-MP-T		
"U"	V7-MP-U		
"V"	V7-MP-V		
"W"	V7-MP-W		
"X"	V7-MP-X		
"Y"	V7-MP-Y		
"7"	V7-MP-Z		
Preprinted, symbols			
"+"	V7-MP-POS		
" <u> </u> "	V7-MP-GND		
""	V7-MP-NEG	1.44	10 0
"~"	V7-MP-AC		
"="	V7-MP-DC		

Ordering Instructions

- Refer to the Marker Coordination Table on page N33 to determine the tag size required for your terminal type
- · Specify catalog number

• Use this tag for letter "O".

• Sold only in multiples of 10. Order (quantity of) 10 to receive one package of 10 pieces.



Marking Tags

For Series V7-W Terminals

Single Digit Marker Tabs, 5mm

3	5						
	5mm Single Digit Markers						
	(100 tabs per card - 5 cards per package)						

Description	Catalog Number	Price (Per card)	Std. Pkg.
-------------	----------------	---------------------	--------------

Single Digit Marker Tabs - For selected Series V7-W terminals only. Refer to Marker Coordination Table on page N33 to determine the tag size for your terminal type.

Blank tabs	V7-MP5-BLANK	5.61	50
Preprinted, single digit (cus-			
tom marking not available)			
"0"	V7-MP5-0 🛛		
"1"	V7-MP5-1		
"2"	V7-MP5-2		
"3"	V7-MP5-3		
"4"	V7-MP5-4		
"5"	V7-MP5-5		
"6"	V7-MP5-6		
"7"	V7-MP5-7		
"8"	V7-MP5-8		
"9"	V7-MP5-9	5.61	50
"09"	V7-MP5-10		
"A"	V7-MP5-A		
"B"	V7-MP5-B		
"C"	V7-MP5-C		
"D"	V7-MP5-D		
"F"	V7-MP5-E		
"F"	V7-MP5-F		
г "G"	1		
G	V7-MP5-G		

Description	Catalog Number	Price (Per card)	Std. Pkg.
"H" "J" "K" "L" "M" "N" "P" "Q" "R" "Q" "R" "S" "T" "U" "V" "V" "W" "X" "Y"	V7-MP5-H V7-MP5-I V7-MP5-J V7-MP5-K V7-MP5-L V7-MP5-M V7-MP5-N V7-MP5-P V7-MP5-Q V7-MP5-R V7-MP5-S V7-MP5-S V7-MP5-U V7-MP5-V V7-MP5-V V7-MP5-X V7-MP5-Y V7-MP5-Y V7-MP5-Z	5.61	5 @
Preprinted, symbols			
"+" " <u>+</u> " " <u>-</u> " "~"	V7-MP5-POS V7-MP5-GND V7-MP5-NEG V7-MP5-AC V7-MP5-DC	5.61	5 0

V7 Marking & Plotter

Ordering Instructions

- Refer to the Marker Coordination Table on page N33 to determine the tag size required for your terminal type
- Specify catalog number

• Use this tag for letter "O".

Sold only in multiples of 5. Order (quantity of) 5 to receive one package of 5 pieces.

Custom Printed Marker Cards - Order Form

1) Determine Marking Card size required from the Marker Coordination

 From the E-Catalog, note the maximum number of rows and characters for the tags you selected. Also note available marking symbols.
 On the template below, print characters *very* clearly in the same

1) Sequential numbering is acceptable using an arrow between the first and

 Distinguish the lower case letter "I" from the capital letter "I" by scripting the letter "^" and including both the top and bottom lines on

3) Blank spaces should be shown with a carat (^). Example: PLC^DER

table. See Custom Marking Cards for pricing.

orientation you would like them plotted.

4) Use a new order form for each *different* card you require.

4) Place a "dot" in the middle of all zeros (0). Example: 0

Fax completed form to: In USA 800-739-7370 In Canada 905-475-0027

Horizontal Example

Customer Information:

Today's Date:	Order F	ormof
Name:		
Company:		
Address:		
City:	State:	Zip:
Telephone:		
Job Reference:		
Marker Card: (check siz	e required)	
V7-SM5X5	□ V7-SM5X9	V7-SM5X12
□ V7-SM6X9	□ V7-SM6X12	□ V7-SM8X12

Quantity of cards required exactly like this one: $_$

Vertical Example

Vortiou		ihio													Inpio
7	89	C SECURE CLAMP	I 45	$I^{\Lambda}45$	GND	V24+	L 346	T027] .	 	 	-7	Н	24 G0	I


Ordering Instructions:

Formatting Instructions:

the letter "I".

last label of the sequence.

Please orient text as desired on card.



SS-99-220-303 06/29/2016 CAS

Ν

V7 Marking & Plotter



For Series V7-W Terminals

V7 Plotter System

Marking System	Description	Catalog Number	Std. Pkg.	Weight
	 Complete Half Size Terminal Marking System: Includes: Plotter and USB Cable EK Vario Sign Software CD-ROM (1) V7-DISPEN25 Disposable Pen size .25 mm and (1) V7-DISPEN35 Disposable Pen size .35 mm (2) Base Plates (holds up to two V7-SM cards, purchase Marking Cards separately) User Manual Minimum computer system requirements: PC (1.8 gHz min.) 64 MB RAM, CD-ROM drive VGA graphics adapter and monitor (256 colors, resolution 1024 x 768) Operating system: Windows 2000, XP, 7, 8, 10, and Vista 	V7-PLTKIT2-VP6H	1	6 kg (13.23 Ibs)

V7 Plotter Accessories

Accessory	Description	Catalog Number	Std. Pkg.
V7-ADP	Adapter for Sharpie® Marker - Adapter for use with Sharpie brand Ultra-fine permanent markers (marker not sold by Sprecher+Schuh).	V7-ADP	1
	Plotter Pen-R and Adaptor - Includes plotter pen and unfilled ink cartridge. Plotter pen accepts ink cartridges V7-PLINKCART. Pen Width 0.25 mm Pen Width 0.35 mm	V7-PLPEN25 V7-PLPEN35	1
	Disposable P2.0 Ink Cartridges - Attaches to V7-PLPEN for convenient refill of Plotter Pen. (List Price includes 5 ink cartridges per package)	V7-PLINKCART	5

It is recommended to store plotter pens in a cool location when not in use. The pen stand is designed to keep the plotter pen in an upright position when idle or in storage. This allows the pen tip to recover.



For Series V7-W Terminals

V7 Plotter Accessories

Accessory	Description	Catalog Number	Std. Pkg.
	Plotter Pen Cleaning Set - The set consists of a cleaning unit and the pen cleaner, which enables two V7-PLPEN plotter pens to be cleaned. The cleaning unit can be used for up to ten cleaning cycles.	V7-PLCLEAN	1
	Cleaning Solution- Plotter Pen cleaning solution for V7-PLPEN.	V7-PLSOLN	1
	Plotter Service Kit for V7-PLTKIT2-VP6H	V7-PLOTSERV	1
	Sprecher + Schuh universal support plate.	V7-SSPLATE	1

• Recommended for maintaining refillable pen life (V7-PLPEN_).